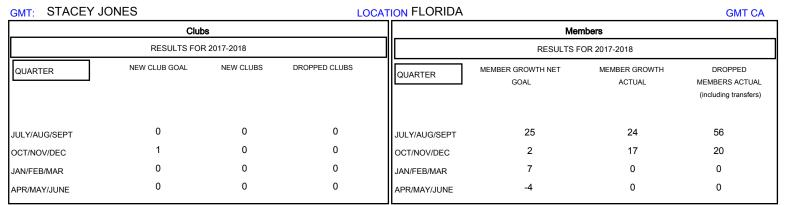
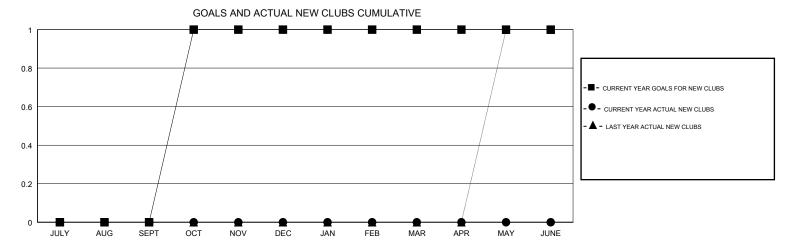


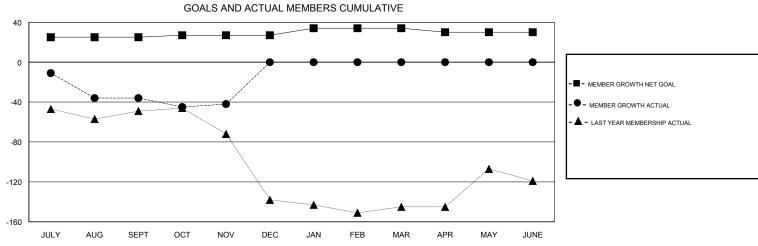
MONTHLY MEMBERSHIP PROGRESS REPORT

District 35 N

Results as of: 11/30/2017







DROPPED CLUBS: 0 DROPPED MEMBERS		18 CLUBS OF 52 ADDED 1 OR MORE NEW MEMBERS	GENDER DISTRIBUTION MALE 671 (50.41%) FEMALE 660 (49.59%) Women Percentage Fiscal Year Goal: 52%	
DECEASED	10	CLICK HERE FOR CUMULATIVE MEMBERSHIP DATA	TOTAL FAMILY UNIT MEMBERS	279
CLUB CANCELLED OTHER	0 66		FAMILY MEMBERS PAYING HALF	148
TOTAL	76		5010	